Automotive Engineering Kit (Powertrain)



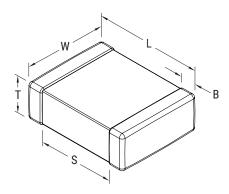
Sample Kit Contents

KEMET Part Number	Series	Capacitance	Inductance	Tolerance	Size	Voltage
C0603C471K5GACAUTO	SMD Auto COG	470 pF		10%	603	50
T598D337M006ATE080	T598	330 µF		20%	7343	6.3
T495X476K035ATE300	T495	47 μF		10%	7343	35
EDH106M025S9BAA	EDH	10 μF		20%		25
EEV107M050S9MAA	EEV	100 μF		20%		50
F863BK224K310ALW0L	F863	0.22 μF		10%		310 VAC (X2)
R413N310000M1M	R41	0.1 μF		20%		1,000 VDC/300 VAC (Y2)
C4AQLBU4560A1WK	C4AQ	5.6 μF	25 nH	10%		500 VDC
C4AF9BU4150A1XK	C4AF	1.5 μF	25 nH	10%		630 VDC/310 VAC
MPLCV0654L4R7	MPLCV		4.7 μH (0.1 MHz)	20%	3126	
ESD-SR-160HL	ESD-SR-HL					
ESD-R-38SR	ESD-R-SR					
VA1210K401R014	VA	2.35 nF (1KHz)			1210	16 VDC/14 VAC
SC-02-100	SC		1000 μH			250 VAC

KEMET Part Number	Current	Temperature Range	Dielectric Type	Material Type	Effective Frequency	Quantity
C0603C471K5GACAUTO		-55/+125°C	COG			10
T598D337M006ATE080		-55/+125°C	Polymer Tantalum			10
T495X476K035ATE300		-55/+125°C	MnO2 Tantalum			2
EDH106M025S9BAA		-40/+105°C	Aluminum Electrolytic			10
EEV107M050S9MAA		-55/+105°C	Aluminum Electrolytic			6
F863BK224K310ALW0L		-40/+110°C	Metallized Polypropylene			2
R413N310000M1M		-40/+110°C	Metallized Polypropylene			4
C4AQLBU4560A1WK		-40/+105°C	Metallized Polypropylene			2
C4AF9BU4150A1XK		-55/+105°C	Metallized Polypropylene			2
MPLCV0654L4R7	10.5 A	-55/+155°C		Composite		3
ESD-SR-160HL		-40/+125°C		Ni-Zn	300 MHz	2
ESD-R-38SR		-25/+85°C			10 MHz	2
VA1210K401R014		-55/+125°C		Nickel Tin Termination		10
SC-02-100		-25/+105°C				4

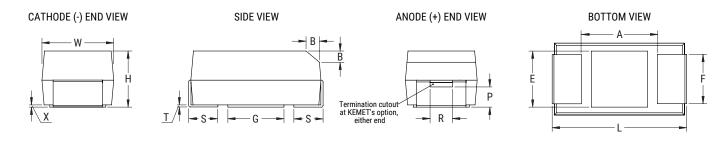


COG - Millimeters (Inches)



EIA Size Code	Metric Size Code	L Length	W Width	T Thickness	B Bandwidth	S Separation Minimum	Mounting Technique
0603	1608	1.60 (0.063) ±0.15 (0.006)	0.80 (0.032) ±0.15 (0.006)	See Table 2 for Thickness	0.35 (0.014) ±0.15 (0.006)	0.70 (0.028)	Solder wave or solder reflow

T598 Dimensions – Millimeters (Inches)



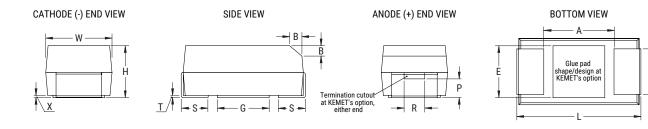
Case	Size	ze Component											Total Weight
KEMET	EIA	L	L W H F S B (Ref) X (Ref) P R T A (Min)										(mg)
D	7343-31	7.3 ±0.3 (0.287 ±0.012)	4.3 ±0.3 (0.169 ±0.012)	2.8 ±0.3 (0.110 ±0.012)	2.4 ±0.1 (0.094 ±0.004)	1.3 ±0.3 (0.051 ±0.012)	0.5 ±0.15 (0.020 ±0.006)	0.10 ±0.10 (0.004 ±0.004)	0.9 (0.035)	1.0 (0.039)	0.13 (0.005)	3.8 (0.150)	292

Notes: (Ref) - Dimensions provided for reference only.

These weights are provided as reference. If exact weights are needed, please contact your KEMET Sales Representative



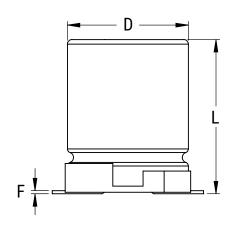
T495 Dimensions – Millimeters (Inches)

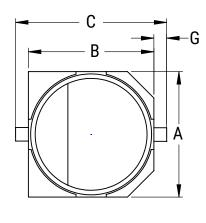


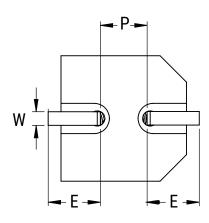
Case	Size	Component											Typical Weight		
KEMET	EIA	L	$ \begin{array}{c ccccccccccccccccccccccccccccccccccc$								(mg)				
Х	7343-43	7.3 ±0.3 (0.287 ±0.012)	4.3 ±0.3 (0.169 ±0.012)	4.0 ±0.3 (0.157 ±0.012)	2.4 (0.094)	1.3 (0.051) ±0.3 (0.012)	0.5 (0.020)	0.10 ±0.10 (0.004 ±0.004)	1.7 (0.067)	1.0 (0.039)	0.13 (0.005)	3.6 (0.142)	3.5 (0.138)	3.5 (0.138)	652.04

Notes: (Ref) – Dimensions provided for reference only. For low profile cases, no dimensions are provided for B, P, or R because these cases do not have a bevel or a notch. These weights are provided as reference. If exact weights are needed, please contact your KEMET Sales Representative

EDH and EEV Dimensions - Millimeters





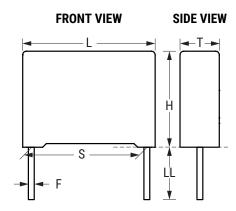


Ciza Cada	Size Code D		L		A/B			C	E		
Size Coue	Nominal	Tolerance	Nominal	Tolerance	Nominal	Tolerance	Nominal	Tolerance	Nominal	Tolerance	
9B	4.0	±0.5	5.4	+0.25/-0.1	4.3	±0.2	5.5	Maximum	1.8	±0.2	
9M	8	±0.5	10.2	±0.3	8.3	±0.2	10	Maximum	3.4	±0.2	

Size Code		F	G				W		
Size Coue	Nominal	Tolerance	Nominal	Tolerance	Nominal	Tolerance	Nominal	Tolerance	
9B	0.3	Maximum	0.35	+0.15/-0.2	1.0	±0.2	0.65	±0.1	
9M	0.3	Maximum	0.70	±0.2	3.1	±0.2	0.9	±0.2	

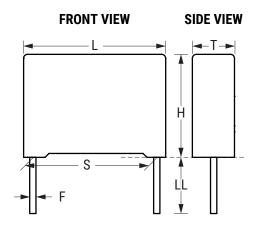


F863 Dimensions - Millimeters



Ciza Cada	p		В		Н		L		d	
Size Code	Nominal	Tolerance								
BK	15.0	±0.4	7.5	+0.2	13.5	+0.1	18.0	+0.5	0.6	±0.05

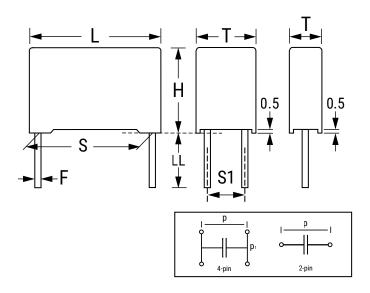
R41 Dimensions - Millimeters



	p	E	3	Н		L		L		d	
Nominal	Tolerance										
22.5	±0.4	6.0	+0.2	15.0	+0.1	26.5	+0.3	0.8	±0.05		
22.5	±0.4	7.0	+0.2	16.0	+0.1	26.5	+0.3	0.8	±0.05		
22.5	±0.4	8.5	+0.2	17.0	+0.1	26.5	+0.3	0.8	±0.05		
22.5	±0.4	10.0	+0.2	18.5	+0.1	26.5	+0.3	0.8	±0.05		
22.5	±0.4	13.0	+0.2	22.0	+0.1	26.5	+0.3	0.8	±0.05		

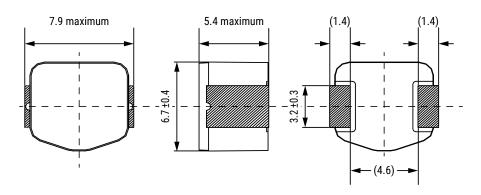


C4AF and C4AQ Dimensions – Millimeters



Size	Code		p	р	1		В		+		L	L	.L		d
Digit 6	Digit 14	Nominal	Tolerance												
В	W	27.5	±0.4	-	-	11.0	+0.3	20.0	+0.2	31.5	+0.5	6	+0/-2	0.8	±0.05
В	Х	27.5	±0.4	-	-	13.0	+0.3	25.0	+0.2	31.5	+0.5	6	+0/-2	0.8	±0.05

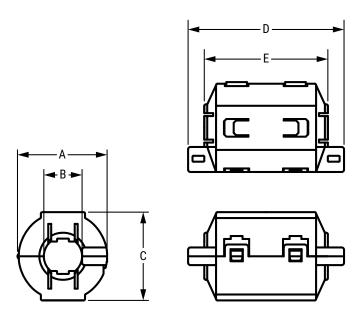
MPLCV Dimensions - Millimeters



L	Н	T	S
3126	7.9 Maximum	6.7 ±0.4 mm	5.4 Maximum

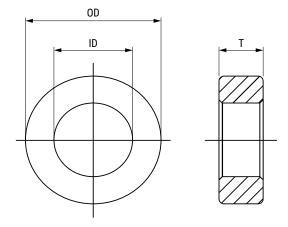


ESD-SR-HL Dimensions - Millimeters



A	В	C	D	E
19.5 ±1	9 ±1	19.5 ±1	46.5 ±1	38.5 ±1

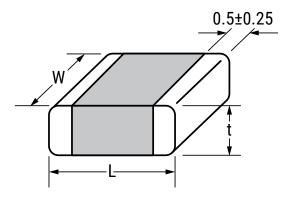
ESD-R-SR Dimensions – Millimeters



OD	ID	Т
38 Maximum	19 ±0.8	12.7 ±0.5

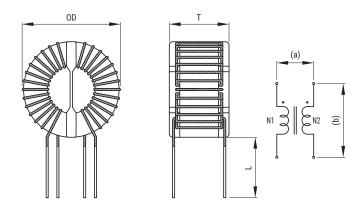


VA Dimensions - Millimeters



Size Code	L	W	t
1210	3.2 ±0.30	2.50 ±0.25	1.3 Maximum

SC Dimensions - Millimeters



Part Name	Dimensions (mm)		Pin Pitch¹ (Reference)		
	OD	T	L	a	b
SC-02-100	23.0 Maximum	18.5 Maximum	15.0 ±2.0	6	17



KEMET Electronics Corporation Sales Offices

For a complete list of our global sales offices, please visit www.kemet.com/sales.

Disclaimer

YAGEO Corporation and its affiliates do not recommend the use of commercial or automotive grade products for high reliability applications or manned space flight.

All product specifications, statements, information and data (collectively, the "Information") in this datasheet are subject to change. The customer is responsible for checking and verifying the extent to which the Information contained in this publication is applicable to an order at the time the order is placed. All Information given herein is believed to be accurate and reliable, but it is presented without guarantee, warranty, or responsibility of any kind, expressed or implied.

Statements of suitability for certain applications are based on KEMET Electronics Corporation's ("KEMET") knowledge of typical operating conditions for such applications, but are not intended to constitute – and KEMET specifically disclaims – any warranty concerning suitability for a specific customer application or use. The Information is intended for use only by customers who have the requisite experience and capability to determine the correct products for their application. Any technical advice inferred from this Information or otherwise provided by KEMET with reference to the use of KEMET's products is given gratis, and KEMET assumes no obligation or liability for the advice given or results obtained.

Although KEMET designs and manufactures its products to the most stringent quality and safety standards, given the current state of the art, isolated component failures may still occur. Accordingly, customer applications which require a high degree of reliability or safety should employ suitable designs or other safeguards (such as installation of protective circuitry or redundancies) in order to ensure that the failure of an electrical component does not result in a risk of personal injury or property damage.

Although all product-related warnings, cautions and notes must be observed, the customer should not assume that all safety measures are indicated or that other measures may not be required.